

FY 2024 BUDGET INTRODUCTION APRIL 18, 2023

FY 2024 Proposed General Fund Budget

\$128,849,000

Current FY 2023 General Fund Budget \$112,607,379





### **Budget Strategy**

- Includes a strong focus on public safety and education and utilizes the traditional and successful practice of conservative budgeting in estimating revenues and expenditures.
- It reflects a significant investment in our employees, who are the backbone of our service delivery in what has become a highly competitive workforce environment.
- It prioritizes funding for capital improvement projects that address our "Community Resiliency Pillars" which are public safety and health, education, economic stability, and the environment.
- It addresses escalating costs associated with state mandated funding requirements such as with education, required boards, and the minimum wage increase.
- And finally it maintains a healthy fund balance for economic uncertainties in light of inflationary pressures, supply line challenges, and cost fluctuations to include the required "Rainy Day" fund for unanticipated events.



### **Budget Strategy**

- Several key initiatives include :
  - Funding for a new (North County) EMS station and personnel, which will improve response times and ultimately patient outcomes
  - Funding for the replacement of the Computer Aided Dispatch (CAD) software system for the 9-1-1 Center which will enhance the accuracy of information and ultimately the rapid delivery of law enforcement and emergency services.
  - Funding increases to the volunteer fire departments to address operational costs, and support training, personnel retention, and recruitment efforts.
  - It provides a significant funding increase to the Board of Education that includes statemandated funding for schools, along with additional requests for social workers, and a capital funds for the Chapel District Elementary School and White Marsh Schools.
  - Provides funding for infrastructure for roadway enhancements, culvert replacements, and the extension of sewer service in an effort to remove dependence on septic systems.



### **Budget Overview**

The proposed General Fund Budget of \$128,849,000 includes:

- Revenues that are 2% over FY23 Property Tax Revenues, in accordance with our Charter.
- Additional 1 cent increase to the Property Tax rate as authorized by the voters of Talbot County in November, 2020 to be used for Public Safety.
- 4.8 cent Education supplement to support Talbot County Public School's budget initiatives.



# TALBOT COUNTY, MARYLAND FY 2024 Proposed Budget

### **Budget Overview**

Continued

- Funding Talbot County Schools \$286,000 over the County's mandated Adjusted Local Share, for a total of \$50.9 million, an increase of \$4.1 million. An additional \$900,000 has been allocated for school renovations.
- \$1.1 million for Capital Outlay (equipment) purchases.
- \$6.68 million for transfers to Capital Projects.
- 4% cost of living adjustment (COLA) and 1 Step for County employees.
- Additional positions added that focus on Public Safety.



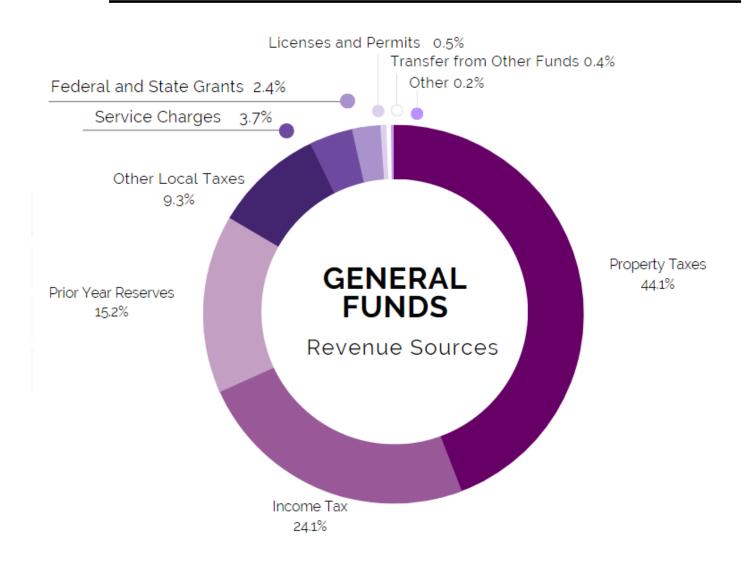
### FY 2024 PROPOSED BUDGET

### **Revenues & Expenditures**

			Change From				
Revenues:	FY 2024 Proposed		FY 2023 Budget		FY 2023 Budget		% Change
Property Taxes	\$	56,860,969	\$	50,233,000	\$	6,627,969	13.19%
Income and Other Local Taxes		42,970,000		39,370,000		3,600,000	9.14%
Other Revenues		8,837,031		7,654,379		1,182,652	15.45%
Transfers from Fund Balance and Other Funds		20,181,000		15,350,000		4,831,000	31.47%
	\$	128,849,000	\$	112,607,379	\$	16,241,621	14.42%
Expenditures:							
Public Schools, including debt service	\$	54,260,579	\$	50,183,800	\$	4,076,779	8.12%
Other County Operations, including debt service		63,852,489		55,596,779		8,255,710	14.85%
Subtotal Operating Expenses		118,113,068		105,780,579		12,332,489	11.66%
Capital Outlay		1,101,878		2,918,900		(1,817,022)	-62.25%
Transfer to Other Funds, including capital projects		9,634,054		3,907,900		5,726,154	146.53%
	\$	128,849,000	\$	112,607,379	\$	16,241,621	14.42%



# GENERAL FUND REVENUES





#### **Five Year History of Property Tax Rates**

	County	Total Real						
	Real Property	Educational	Property Tax	Change From				
Year	Tax Rate	Supplement	Rate	Prior Year	% Change			
2024 - Proposed	0.6954	0.0480	0.7434	0.0614	9.00%	*		
2023	0.6720	0.0100	0.6820	0.0255	3.88%			
2022	0.6529	0.0036	0.6565	0.0193	3.03%			
2021	0.6372	-	0.6372	-	0.00%			
2020	0.6142	0.0230	0.6372	0.0311	5.13%			
2019	0.5811	0.0250	0.6061	0.0353	6.18%			
		* Pro	* Proposed County Real Property Tax Rate is only					

Proposed County Real Property Tax Rate is only a 3.48% increase from FY2023

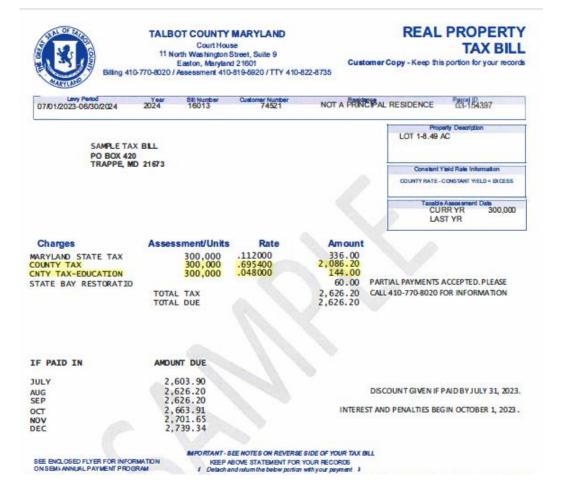


FY 2024 PROPOSED BUDGET

### 5 Year History of a County Tax Bill for a Home Assessed at \$300,000

	County Real			
	Property	Educational	Total County	Change From
Year	Тах	Supplement	Tax Bill	Prior Year
2024 - Proposed	2,086.20	144.00	2,230.20	184.20
2023	2,016.00	30.00	2,046.00	76.50
2022	1,958.70	10.80	1,969.50	57.90
2021	1,911.60	-	1,911.60	-
2020	1,842.60	69.00	1,911.60	93.30
2019	1,743.30	75.00	1,818.30	







# PROPERTY TAX RATES IN MARYLAND

County Property Tax Rates – 2023

<u>County</u>	<u>Rate</u>	<u>County</u>	<u>Rate</u>
<b>Baltimore City</b>	\$2.25	Caroline	\$0.98
Charles	\$1.14	Harford	\$0.98
Baltimore	\$1.10	Allegany	\$0.98
Frederick	\$1.06	Washington	\$0.93
Garrett	\$1.06	Calvert	\$0.93
Carroll	\$1.02	Wicomico	\$0.91
Cecil	\$1.01	Anne Arundel	\$0.90
Howard	\$1.01	St. Mary's	\$0.85
Kent	\$1.01	Worcester	\$0.85
Somerset	\$1.00	Queen Anne's	\$0.83
Prince George's	\$1.00	Montgomery	\$0.69
Dorchester	\$1.00	Talbot	\$0.68 <sup>3</sup>

\*Includes Educational Supplement of \$0.01

\*



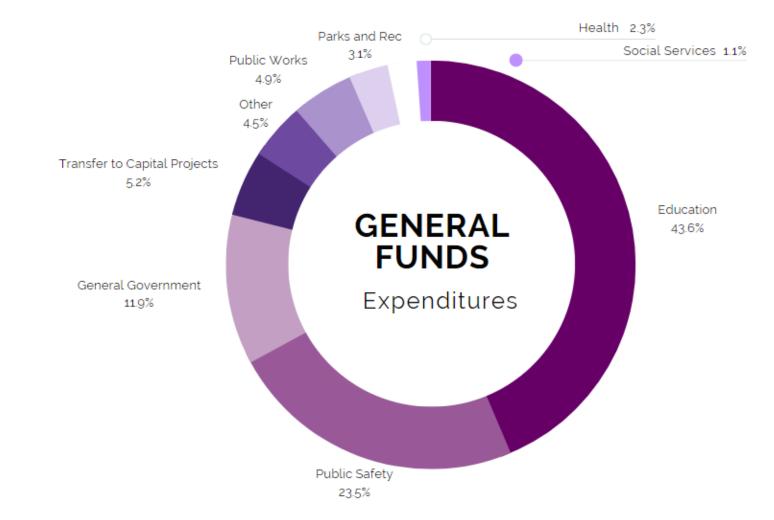
# INCOME TAX RATES

### County Income Tax Rates – 2023 (3.20% Max)

<u>County</u>	<u>Rate</u>	<u>County</u>	<u>Rate</u>
<b>Baltimore City</b>	3.20%	Allegany	3.03%
Baltimore	3.20%	Carroll	3.03%
Caroline	3.20%	Charles	3.03%
Dorchester	3.20%	Calvert	3.00%
Howard	3.20%	Somerset	3.00%
Kent	3.20%	Frederick	2.96%
Montgomery	3.20%	Washington	2.95%
Prince George's	3.20%	Anne Arundel	2.81%
Queen Anne's	3.20%	Cecil	2.80%
St. Mary's	3.20%	Garrett	2.65%
Wicomico	3.20%	Talbot	2.40%
Harford	3.06%	Worcester	2.25%



### GENERAL FUND EXPENDITURES FY 2024





### FY 2024 PROPOSED BUDGET

### **Revenues & Expenditures**

					С	hange From	
Revenues:	FY 2024 Proposed		FY 2023 Budget		FY 2023 Budget		% Change
Property Taxes	\$	56,860,969	\$	50,233,000	\$	6,627,969	13.19%
Income and Other Local Taxes		42,970,000		39,370,000		3,600,000	9.14%
Other Revenues		8,837,031		7,654,379		1,182,652	15.45%
Transfers from Fund Balance and Other Funds		20,181,000		15,350,000		4,831,000	31.47%
	\$	128,849,000	\$	112,607,379	\$	16,241,621	14.42%
Expenditures:							
Public Schools, including debt service	\$	54,260,579	\$	50,183,800	\$	4,076,779	8.12%
Other County Operations, including debt service		63,852,489		55,596,779		8,255,710	14.85%
Subtotal Operating Expenses		118,113,068		105,780,579		12,332,489	11.66%
Capital Outlay		1,101,878		2,918,900		(1,817,022)	-62.25%
Transfer to Other Funds, including capital projects		9,634,054		3,907,900		5,726,154	146.53%
	\$	128,849,000	\$	112,607,379	\$	16,241,621	14.42%



### Moody's Investors Service – September 14, 2022

"Financially, the county is very strong and the management team is generally conservative in its budgeting.

Credit strengths

- Low long-term liabilities with a manageable long-term capital plan.
- Very strong reserve position."

Moody's upgraded the County's bond rating to Aa1.



### Fitch Ratings – September 14, 2022

"Fitch's assessment of the county's financial resilience as being in the highest category is based on the combined strength of its fund balance position, its ample expenditure flexibility and its strong ability to adjust revenues through policy action to counterbalance its historically volatile revenues. The county typically increases its property tax levy by the full amount allowed annually under the county charter. Both the property and the income tax rates remain the lowest in the state."

Fitch affirmed the bond ratings of the county at 'AAA'.